Shark, ROTATOR POWEL with Self-Cleaning Brushroll

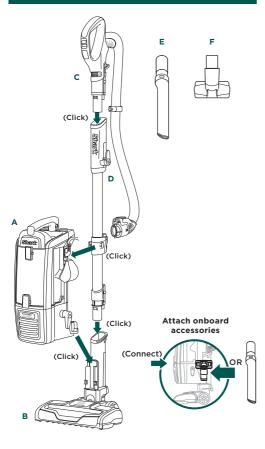


QUICK START GUIDE

WHAT'S INSIDE

- A Vacuum Pod
- B Motorized Floor Nozzle
- C Handle & Hose
- D Wand € 8" Crevice Tool
- Depholstery Tool

ASSEMBLY



For additional parts and accessories, visit sharkaccessories.com



Slide hose clip into back of wand for convenience.

For quick cord access, rotate upper hook down and remove cord.



TIPS

To store your vacuum, wrap cord around cord hooks.

MAINTENANCE

Empty the dust cup after each use.

release empty

ters every 3 month d HEPA filter every

only and allow them to air-dry completely. Tap loose dirt from foam filters as needed petween washes

te: The foam filter

Self-Cleaning Brushroll

The self-cleaning brushroll automatically removes hair wrap. If some hair or debris remains after continued use, remove the cover to access the brushroll.



Using a coin, turn locks

open, then lift off cover

counterclockwise to

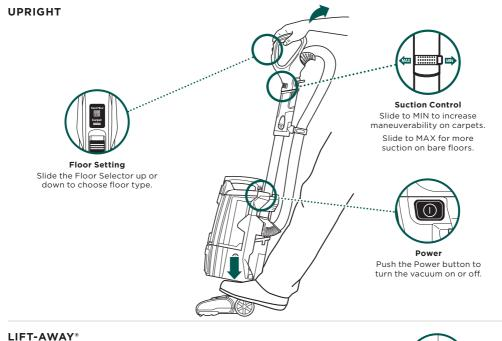
to access brushroll.

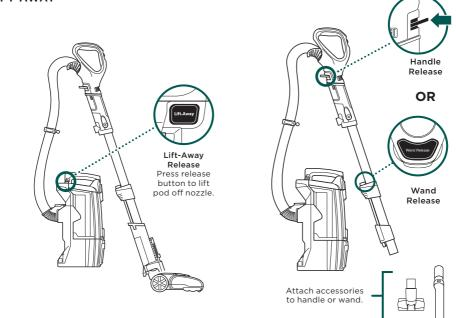
Clear blockages from airway.



Replace cover. pressing down firmly on all sides before turning locks clockwise to close.

2 WAYS TO CLEAN





For questions or to register your product, visit us online at sharkclean.com

