

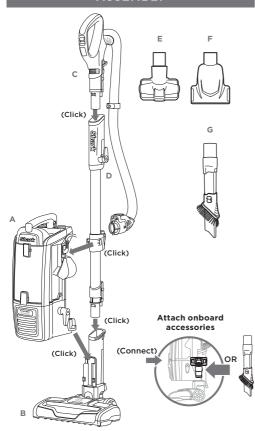


QUICK START GUIDE

WHAT'S INSIDE

- A Vacuum Pod
- B Motorized Floor Nozzle
- (a) Handle & Hose
- Wand
- Pet Multi Tool
- Pet Power Brush
- @ Duster Crevice Tool

ASSEMBLY



For additional parts and accessories, visit sharkaccessories.com

TIPS



Slide hose clip into back of wand for convenience.



For quick cord access, rotate upper hook down and remove cord.



To store your vacuum, wrap cord around cord hooks.

MAINTENANCE

Empty the dust cup after each use.



filters every 3 months, and HEPA filter every

Rinse filters with water only and allow them to air-dry completely. Tap loose dirt from foam filters as needed between washes.

Self-Cleaning Brushroll

The self-cleaning brushroll automatically removes hair wrap. If some hair or debris remains after continued use, remove the cover to access the brushroll.



Using a coin, turn locks counterclockwise to open, then lift off cover to access brushroll.

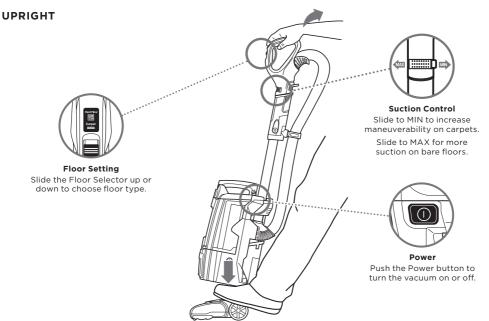


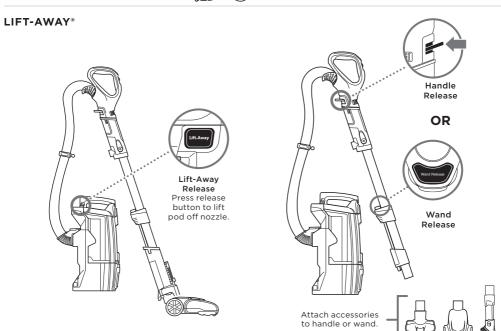
Clear blockages from airway.



pressing down firmly on all sides before turning locks clockwise to close.

2 WAYS TO CLEAN





For questions or to register your product, visit us online at sharkclean.com







